AUTO EXPRESS 109



PRINCIPAL DIMENSIONS

Length overall Length (waterline) Beam (moulded) Hull depth (moulded) Hull draft 109.00 metres 105.00 metres 30.50 metres 7.60 metres 3.42 metres

PAYLOAD AND CAPACITIES

Passengers Crew Vehicles Car Bay Sizes Truck Bay Size Truck deck height Axle loads Truck

Maximum deadweight Fuel

PROPULSION

Main engines Gearboxes Waterjets

PERFORMANCE

Speed

CLASSIFICATION

Society: Class Notation: Flag State: 1,200 35 (Subject to Flag) 404 cars or 530 l/m and 228 cars 4.50 metres x 2.35 metres 530 lane metres x 3.10 metres wide 4.60 metres Truck lanes 9 tonnes for single wheel axles or 13 tonnes for a double wheel axle Cars 2.0 tonne per axle on mezzanine deck 1,019.00 tonnes 2 x 65,000 litres

> 4 x MAN 20V 28/33D STC 4 x ZF 60000 NR2H 4 x Wartsila Lips LJX 1500

> > 37.5 knots @ 90% MCR

DNV-GL ☞ 1A HSLC R1 Ferry B EO Denmark







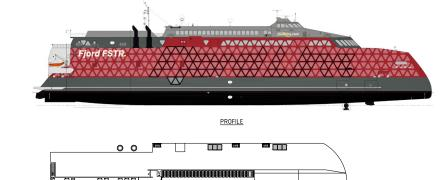
YARD NO: 419

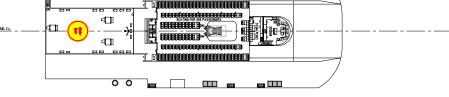
"FSTR'



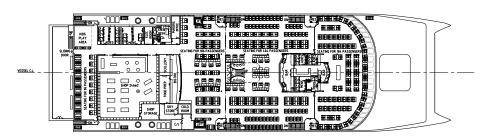
AUTO EXPRESS 109

Vessel type: 109m High Speed Vehicle Passenger Catamaran





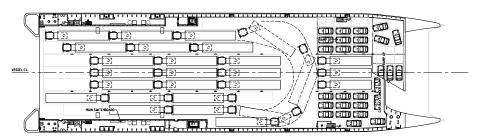
BRIDGE DECK



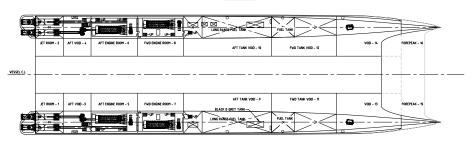
UPPER DECK



MEZZANINE DECK



MAIN DECK



HULL



100 Clarence Beach Road Henderson Western Australia 6166

Tel +61 8 9410 1111 Fax +61 8 9410 2564 sales@austal.com austal.com



"FSTR"